

#### PolarTEC™ PT Series Thermoelectric Cooler


The PT8-12-F2-4040-TB-EP-W6 is a porch-style thermoelectric cooler. The hot side ceramic has an extended edge, which allows for a strong lead attachment to accommodate the wiring of multiple thermoelectric coolers into an array. It has a maximum Qc of 71 Watts when  $\Delta T=0$  and a maximum  $\Delta T$  of 70.5 °C at Qc = 0.

#### **Features**

- Strong lead attachment
- Precise temperature control
- Reliable solid-state operation
- No sound or vibrationDC operation
- RoHS-compliant

#### **Applications**

- Cooling for Mobile Base Stations and Cell Towers
- Thermal Management Solutions for Beverage Cooling
- Cooling for Centrifuges
- Energy Storage Systems



CERAMIC MATERIAL: Al<sub>2</sub>O<sub>3</sub>

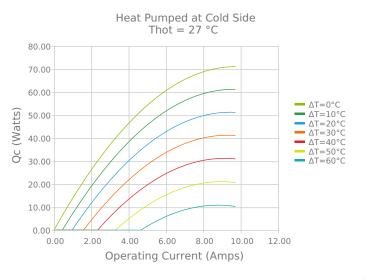
SOLDER CONSTRUCTION: 138°C, BiSn

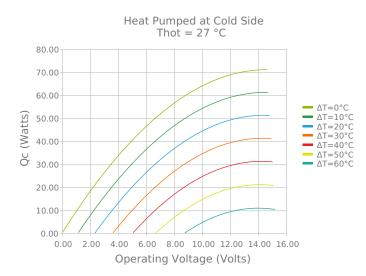
INCHES [ MM ]

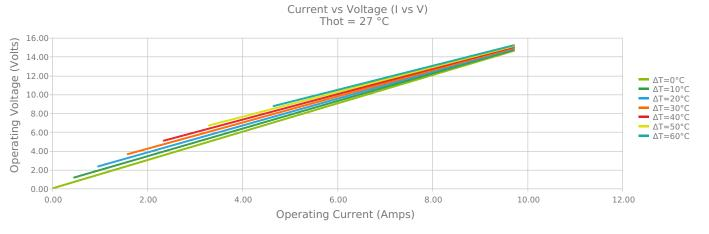
Note: Allow 0.020 in [0.5 mm] around perimeter of the thermoelectric cooler and lead wire attachment to accommodate sealant

#### **ELECTRICAL AND THERMAL PERFORMANCE**

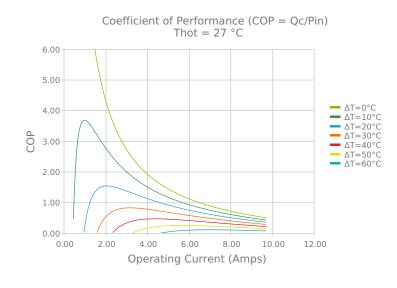
For maximum performance, be sure to orient the CONTROL side of the TEC against the application to be managed and the HEATSINK side against the heat sink or other heat rejection method. The CONTROL side is always opposite the side with lead attachments. Lead attachment is a passive heat loss and less impactful if located on the side that attaches to the heat exchanger.

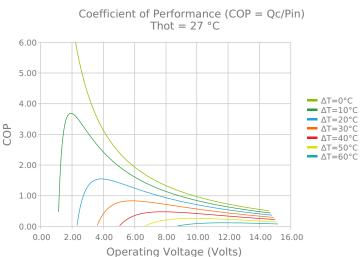


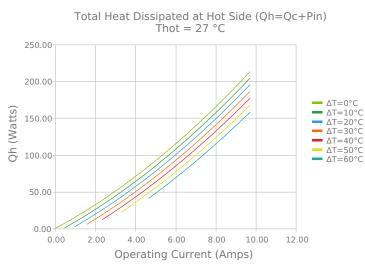


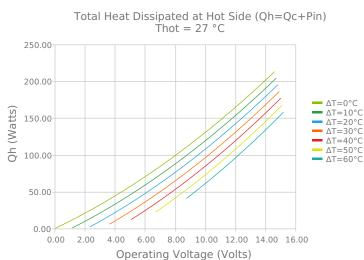


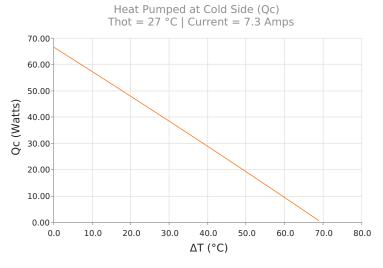


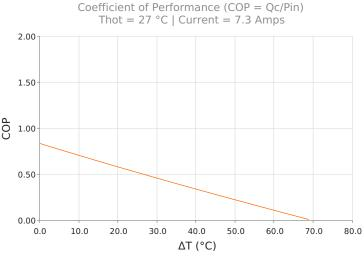














## **SPECIFICATIONS\***

**Hot Side Temperature** 

 $Qcmax (\Delta T = 0)$ 

 $\Delta T max (Qc = 0)$ 

Imax (I @ ATmax)

Vmax (V @  $\Delta$ Tmax)

**Module Resistance** 

**Max Operating Temperature** 

Weight

27.0 °C	35.0 °C	50.0 °C	
71.0 Watts	73.2 Watts	77.0 Watts	
70.5°C	73.5°C	78.8°C	
8.6 Amps	8.5 Amps	8.4 Amps	
13.9 Volts	14.4 Volts	15.4 Volts	
1.50 Ohms	1.57 Ohms	1.68 Ohms	
80 °C			
23.0 gram(s)			

# **FINISHING OPTIONS**

Suffix	Thickness	Flatness / Parallelism	<b>Hot Face</b>	Cold Face	<b>Lead Length</b>
ТВ	3.480 ±0.013 mm 0.137 ± 0.0005 in	0.013 mm / 0.013 mm 0.0005 in / 0.0005 in	Lapped	Lapped	152.4 mm 6.00 in

## **SEALING OPTIONS**

Suffix	Sealant	Color	<b>Temp Range</b>	Description
EP	Ероху	Black	-55 to 150°C	Low density syntactic foam epoxy encapsulant

# **NOTES**

- 1. Max operating temperature: 80°C
- 2. Do not exceed Imax or Vmax when operating module
- 3. Reference assembly guidelines for recommended installation

Any information furnished by Laird and its agents, whether in specifications, data sheets, product catalogues or otherwise, is believed to be (but is not warranted as being) accurate and reliable, is provided for information only and does not form part of any contract with Laird. All specifications are subject to change without notice. Laird assumes no responsibility and disclaims all liability for losses or damages resulting from use of or reliance on this information. All Laird products are sold subject to the Laird Terms and Conditions of sale (including Laird's limited warranty) in effect from time to time, a copy of which will be furnished upon request.

© Copyright 2019-2022 Laird Thermal Systems, Inc. All rights reserved. Laird™, the Laird Ring Logo, and Laird Thermal Systems™ are trademarks or registered trademarks of Laird Limited or its subsidiaries.

PolarTEC™ is a trademark of Laird Thermal Systems, Inc. All other marks are owned by their respective owners.

Revision: 00 Date: 06-01-2022 Print Date: 06-14-2022

<sup>\*</sup> Specifications reflect thermoelectric coefficients updated March 2020