

# Cascade Series Thermoelectric Cooler Assembly

The DAC-035-12-02 is a thermoelectric cooler assembly that offers dependable, compact performance by cooling objects via convection or conduction. Heat is absorbed and dissipated thru high density heat exchangers equipped with air ducted shrouds and brand name fans. The heat pumping action is created by thermoelectric modules that are custom designed multistage cascades to achieve a high temperature differential. Custom configurations are available, however MOQ applies. This product can produce up to 40% more cooling capacity at cold temperatures, surpassing standard product offerings with similar form factors.

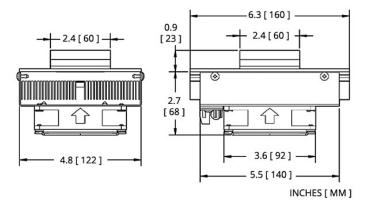
# **Features**

- High heat pumping capacity at cold temperatures
- Precise temperature control
- Reliable solid-state operation
- Compact design

# **Applications**

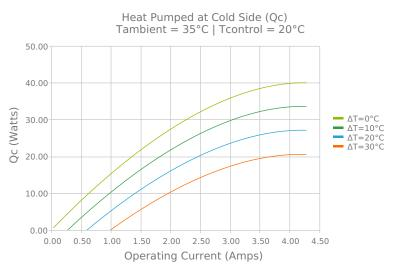
- Thermoelectric Cooling for CMOS Sensors
- Heads-Up Displays, Imaging Sensors

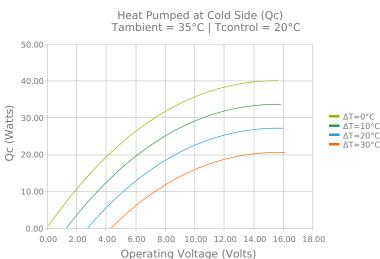




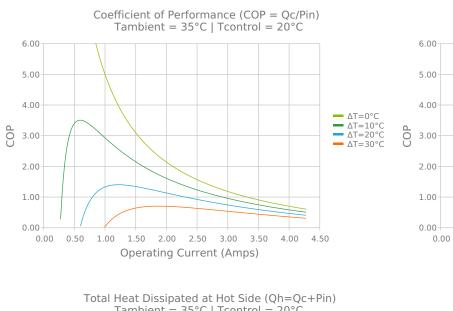


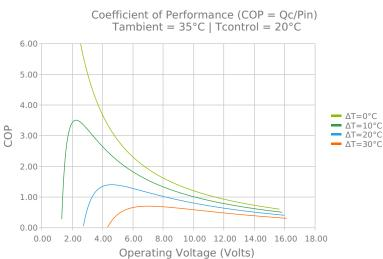
# **ELECTRICAL AND THERMAL PERFORMANCE**

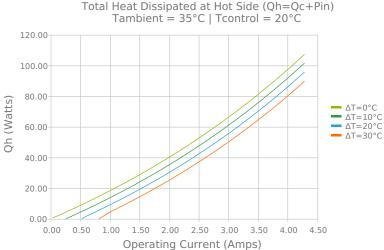


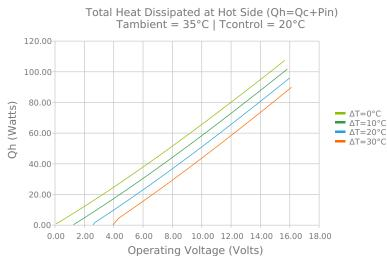


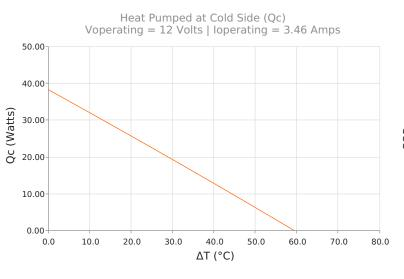


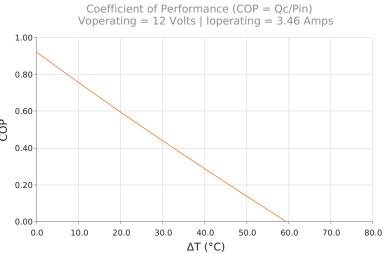














# **SPECIFICATIONS**

**Heat Transfer Mechanism, Cold Side** 

**Heat Transfer Mechanism, Hot Side** 

**Operating Temperature Range** 

**Supply Voltage** 

**Current Draw** 

**Power Supply** 

**Performance Tolerance** 

**Hi-Pot Testing** 

**Fan MTBF** 

Over-Temp Thermostat (Hot and Cold Side Heat Sink)

Weight

**Panel Mounting** 

Direct - Conduction
Air - Forced Convection
-10°C to 54°C
12.0 VDC nominal / 14.0 VDC maximum
4.8 A running / 5.5 A startup
58.0 Watts
10%
No Testing
50,000 hours
75°C ±5°C (hot side heat sink)
1.20 kg
Flush Mount

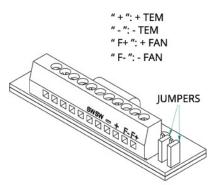


# **MOUNTING HOLE LOCATION**

# 5.9 [150] 1.3 [34] 4.4 [112] AXM4 ▼ 9 2.0 [50] INCHES [MM]

# **WIRING SCHEMATIC**

**ELECTRICAL CONNECTIONS:** 



To use a separate supply for TEMs and FANs: Mount jumpers to not short-cut the pin pairs.

To use a single supply for TEMs and FANs: Mount jumpers to short-cut the pin pairs.

Connect the unit to "+" & "-".

Warning: Single supply not applicable in heating mode or with PWM-regulation.

# **NOTES**

<sup>1</sup>For indoor use only

<sup>2</sup>Units are generally maintenance free, however occasionally it is recommended to clean the heat sinks and fans of debris. This is best done with compressed air.

Any information furnished by Laird and its agents, whether in specifications, data sheets, product catalogues or otherwise, is believed to be (but is not warranted as being) accurate and reliable, is provided for information only and does not form part of any contract with Laird. All specifications are subject to change without notice. Laird assumes no responsibility and disclaims all liability for losses or damages resulting from use of or reliance on this information. All Laird products are sold subject to the Laird Terms and Conditions of sale (including Laird's limited warranty) in effect from time to time, a copy of which will be furnished upon request.

© Copyright 2019-2022 Laird Thermal Systems, Inc. All rights reserved. Laird™, the Laird Ring Logo, and Laird Thermal Systems™ are trademarks or registered trademarks of Laird Limited or its subsidiaries.

Revision: 00 Date: 06-01-2022

Print Date: 06-15-2022