Features

Regulated Converter

- · High efficiency over entire load range
- Class II installations (without FG)
- 5W on 1" x 1" footprint
- Internal EMC class B filter
- No external components necessary
- Electrical protection

Description

The RAC05-K series are ultra-compact AC/DC power supply modules in lightweight fully-encapsulated plastic casing. Beside safety approvals for industrial and IT solutions IEC60950-1 and UL62368-1, the units meet EN55032-"B" limits without any external components. Integrated fusing as well as electrical protections against short circuit and over voltage are on board. With their excellent efficiency over the entire load range including light load standby conditions, these power modules are especially suitable for IOT applications and control equipment.

Selection Guide					
Part Number	Input Voltage Range [VAC]	Output Voltage [VDC]	Output Current [mA]	Efficiency typ. ⁽¹⁾ [%]	Max. Capacitive Load [μF]
RAC05-3.3SK	85-264	3.3	1515	76	6000
RAC05-05SK	85-264	5	1000	80	6000
RAC05-12SK	85-264	12	416	81	1500
RAC05-15SK	85-264	15	333	82	1000
RAC05-24SK	85-264	24	210	84	330

Notes:

Note1: Efficiency is tested at 25°C with constant resistant mode at full load and 230VAC

Model Numbering

RAC05-___SK
Output Voltage _____single Output

Specifications (measured @ ta= 25°C, nominal input voltage (115/230VAC), full load and after warm-up)

Parameter	Conc	lition	Min.	Тур.	Max.
Internal Input Filter					Рі Турє
Input Voltage Range (2,3)			85VAC 120VDC		264VAC 370VDC
Input Current		VAC VAC			250mA 100mA
Inrush Current	cold start	115VAC 230VAC			15A 30A
No load Power Consumption	264	VAC		75mW	
Input Frequency Range			47Hz		63Hz
Minimum Load			0%		
Power Factor		VAC VAC	0.6 0.45		
Start-up Time				20ms	
Rise Time					8ms
Hold-up time	115VAC 230VAC			12ms 60ms	
Internal Operating Frequency					130kHz
Output Ripple and Noise	20MHz BW	3.3Vout, 5Vout others		60mVp-p	1% of Vout

Notes:

Note2: The products were submitted for safety files at AC-Input operation

Note3: Refer to line derating graph on page PA-4

continued on next page



RAC05-K

5 Watt 1" x 1"



Single Output











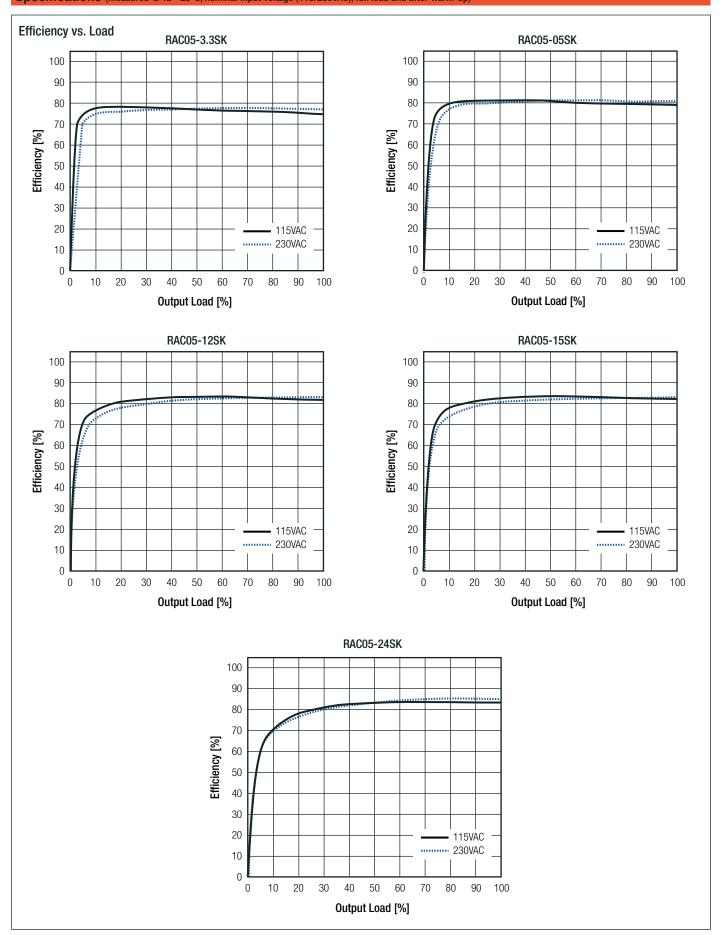


UL62368-1 certified CSA C22.2 No. 62368-1-14 certified IEC/EN60950-1 certified IEC/EN62368-1 certified EN61204-3 compliant CB-Report



Series

Specifications (measured @ Ta= 25°C, nominal input voltage (115/230VAC), full load and after warm-up)





Series

Specifications (measured @ Ta= 25°C, nominal input voltage (115/230VAC), full load and after warm-up)

REGULATIONS			
Parameter	Condition	Value	
Output Accuracy		±1.0% typ.	
Line Regulation		±0.5% typ.	
Load Regulation		1.0% typ.	
Transient Response	25% load step change	4.0% max.	
	recovery time	500µs	

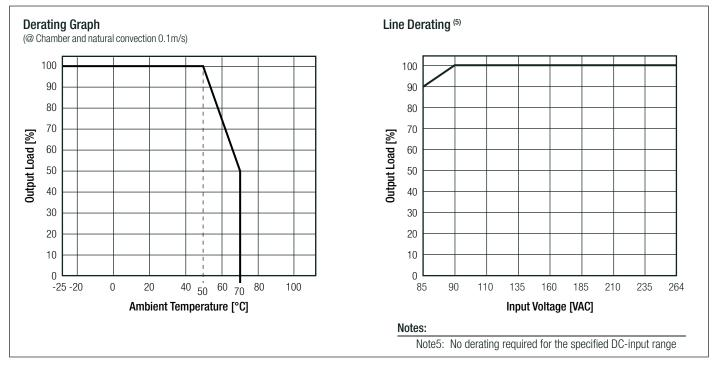
Parameter	Тур	e	Value
Internal Input Fuse (4)			T1A, slow blow
Short Circuit Protection (SCP)			Hiccup, automatic restart
Over Voltage Protection (OVP)			125% - 195%, latch off mode
Over Current Protection (OCP)			150% - 195%, hiccup mode
Over Voltage Category (OVC)			OVC II
Class of Equipment			Class II
Isolation Voltage	I/P to O/P, I/P to Case and O/P to Ca	se tested for 1 minute tested for 3 seconds	3kVAC 4kVAC
Isolation Resistance	L/D +- O /D	Isolation Voltage 500VDC	1G Ω min.
Isolation Capacitance	I/P to O/P	100kHz/0.1V	100pF max.
Insulation Grade			reinforced
Leakage Current			0.25mA max.

ENVIRONMENTAL				
Parameter	Condition			Value
0 11 7 1 0	@tt 0.1/-	fı	ull load	-25°C to +50°C
Operating Temperature Range	@ natural convection 0.1m/s refer to		derating graph	-25°C to +70°C
Maximum Case Temperature	230VAC			+90°C
Temperature Coefficient				0.05%/K
Operating Altitude				3000m
Operating Humidity	non-cond	densing		20% to 90% RH
Design Lifetime	115VAC/60Hz and full load at +25°C		+25°C	136 x 10 ³ hours
MTBF	according to MIL-HDBK-217F,	7F G B	+25°C	>450 x 10 ³ hours
		71, U.D.	+50°C	>250 x 10 ³ hours
Pollution Degree				PD2
Vibration				10-500Hz, 2G 10min./1cycle, period 60min. each along x,y,z axes



Series

Specifications (measured @ Ta= 25°C, nominal input voltage (115/230VAC), full load and after warm-up)



Certificate Type (Safety)	Report / File Number	Standard
Audio/Video, information and communication technology equipment - Safety	F00470C	UL62368-1, 2nd Edition: 2014
requirements	E224736	CSA C22.2 Nr. 62368-1-14, 2nd Edition: 2014
Information Technology Equipment, General Requirements for Safety (CB Scheme)	E 404 400 40 0D 4	IEC60950-1:2005, 2nd Edition: + A2:2013
nformation Technology Equipment, General Requirements for Safety	E491408-A2-CB-1	EN60950-1:2006 + A2:2013
Audio/Video, information and communication technology equipment - Safety requirements (CB Scheme)	OFF 470700000C 1	IEC62368-1:2014, 2nd Edition
Audio/Video, information and communication technology equipment - Safety requirements	OFF-4787889086-1	EN62368-1: 2014 + A11:2017
EAC	RU-AT.03.67361	TP TC 004/020, 2011
RoHS2+		RoHS 2011/65/EU + AM2015/863
EMC Compliance	Conditions	Standard / Criterior
_ow-voltage power supplies DC output - Part 3: Electromagnetic compatibility		EN61204-3: 2000, Class E
ESD Electrostatic discharge immunity test	±8kV Air; ±4kV Contact	EN61000-4-2: 2009, Criteria E
Radiated, radio-frequency, electromagnetic field immunity test	10V/m, 80MHz-1GHz 3V/m, 1.5GHz-2GHz 1V/m, 2GHz-2.7GHz	EN61000-4-3: 2006 + A2, 2010, Criteria A
Fast Transient and Burst Immunity	AC In Port: ±2.0kV	EN61000-4-4: 2012, Criteria E
Surge Immunity	AC In Port (L-N): ±1.0kV DC Output Port: ±0.5kV	EN61000-4-5: 2014, Criteria E
mmunity to conducted disturbances, induced by radio-frequency fields	AC and DC Power Port: 10V	EN61000-4-6: 2014, Criteria A
Power Magnetic Field Immunity	50Hz, 1A/m	EN61000-4-8: 2010, Criteria A
	Voltages Dips: >95%	EN61000-4-11: 2004, Criteria E
/oltage Dips and Interruptions	Voltage Dips: 30%	EN61000-4-11: 2004, Criteria C
	Interruptions: >95%	EN61000-4-11: 2004, Criteria C
Voltage Fluctuations and Flicker in Public Low-Voltage Systems <=16A per phase		EN61000-3-3: 2013



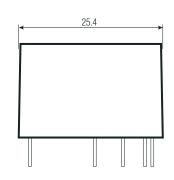
Series

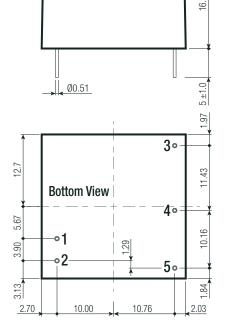
Specifications (measured @ Ta= 25°C, nominal input voltage (115/230VAC), full load and after warm-up)

DIMENSION and PHYSICAL CHARACTERISTICS			
Parameter	Туре	Value	
	case	black plastic (UL94-V0)	
Material	potting	silicone (UL94-V0)	
Waterial	PCB	FR4 (UL94-V0)	
	baseplate	plastic (UL94-V0)	
Dimension (LxWxH)		25.4 x 25.4 x 16.5mm	
Weight		20g typ.	

Dimension Drawing (mm)







Pin Connections

Pin#	Function
1	VAC in (L)
2	VAC in (N)
3	NC
4	-Vout
5	+Vout

NC= no connection Tolerance: x.x= +0.7/-0.3mm $xx.xx= \pm 0.25mm$

Notes:

Note7: In terms of creepage and clearance unconnected pin #3 should be considered secondary side

PACKAGING INFORMATION			
Parameter	Туре	Value	
Packaging Dimension (LxWxH)	tube	530.0 x 27.5 x 25.6mm	
Packaging Quantity		18pcs	
Storage Temperature Range		-40°C to +85°C	
Storage Humidity	non-condensing	20% to 90% RH	

The product information and specifications may be subject to changes even without prior written notice. The product has been designed for various applications; its suitability lies in the responsibility of each customer. The products are not authorized for use in safety-critical applications without RECOM's explicit written consent. A safety-critical application is an application where a failure may reasonably be expected to endanger or cause loss of life, inflict bodily harm or damage property. The applicant shall indemnify and hold harmless RECOM, its affiliated companies and its representatives against any damage claims in connection with the unauthorized use of RECOM products in such safety-critical applications.